

VASA – VASATRE AUTOMATIC AIR VENT VALVES, DEGASSER



PRODUCTION RANGE

AUTOMATIC AIR VENT VALVE, DEGASSERS WITH HEAD PROTECTION CAP - VASA SERIES

Code	Size	Connection	Туре
37.03.60	3/8"	M UNI-EN-ISO 228	Vasa
37.04.60	1/2"	M UNI-EN-ISO 228	Vasa
37.05.60	3/4"	M UNI-EN-ISO 228	Vasa
37.06.60	1"	M UNI-EN-ISO 228	Vasa

AUTOMATIC AIR VENT VALVE, DEGASSERS WITH HEAD PROTECTION CAP - VASATRE SERIES

	Code	Size	Lateral connection	Pressure gauge connection	Туре
and here the	216.05.60	3/4"	M-UNI-EN ISO 228	F G 1/4"	VasaTre
	216.06.60	1"	M-UNI-EN ISO 228	F G 1/4"	VasaTre
	216.07.60	1"1/4	M-UNI-EN ISO 228	F G 1/4"	VasaTre

DESCRIPTION

Vasa and VasaTre valves are automatic, float-operated air vent valves whose function is removing air and gases from heating or cooling systems.

The pressure chamber has been designed to prevent contact between the impurities present on the free surface of the fluid and the seal device, especially at the pump start-up (pickup).

It acts as a deaerator during the system filling phase, changing its function to a degasser during operation.

Due to its guaranteed top level operation, this component should be considered as a safety device for systems.

This item has been developed for application on various types of manifolds of heating and air conditioning systems.

THE PRODUCTION RANGE

This item is produced in different diameters:

- Vasa (for manifolds in vertical position):
- 3/8" ÷ 1"

- VasaTre (for individual manifolds in horizontal position): 3/4" ÷ 1"1/4

THE CHOICE

The Vasa diameter <u>must</u> be the same as the diameter of the manifold on which it is fitted.

USE

Vasa and VasaTre valves are used in areas where the formation of air bubbles is likely;

This item is designed for circuits with positive pumping pressure.

For circuits with negative pumping pressure it is important to provide a manual shut-off of the component by means of a suitable ball valve.

CAUTIONS

To be always installed in a vertical position.

Make sure that the item is fitted always on the delivery side of the manifold.

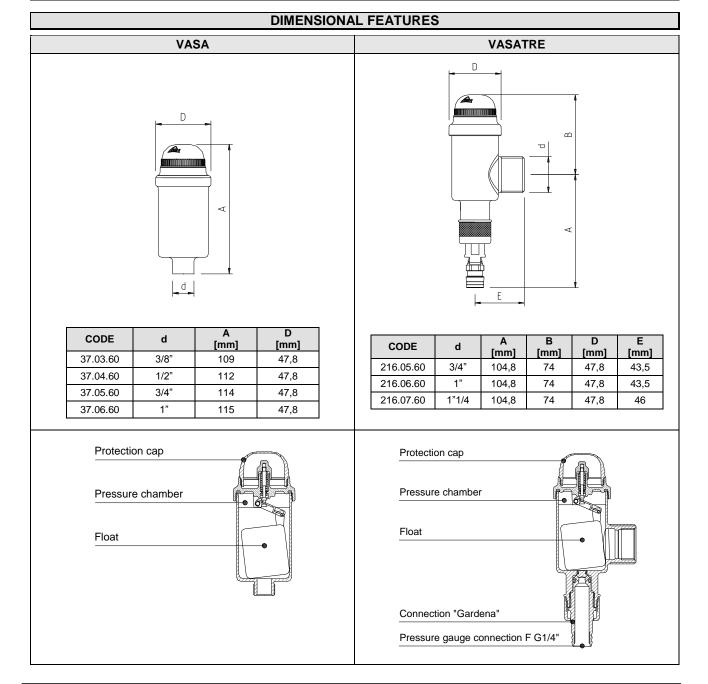
The protection cap must be equipped with vent holes. It protects against sudden hot fluid release and its use is therefore absolutely necessary, especially in the case of exposed installations.

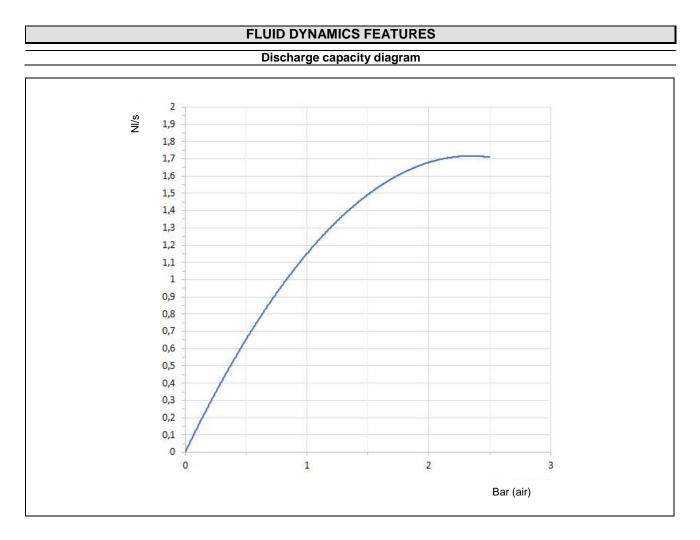
CONSTRUCTION FEATURES

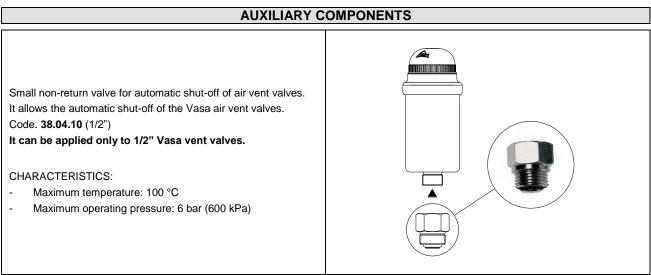
•	Casing:	Nickel-plated brass CW 617N UNI EN 12165
•	Elastomers used:	EPDM PEROX and NBR
•	Float:	Lever type made of polypropylene resin
•	Spring:	Stainless steel AISI 302
•	Threaded connection	M UNI-EN-ISO-228
•	Pressure gauge connection (only for VasaTre)	F G 1/4"

TECHNICAL FEATURES

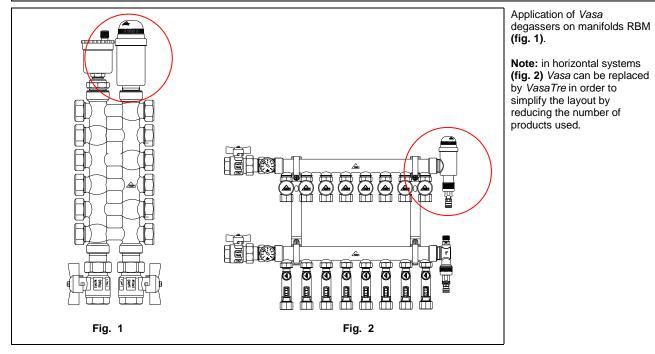
•	Usable fluid:	Water Water + Glycol 30%
•	Maximum temperature of the fluid:	100°C
•	Maximum working pressure:	6 bar (600 kPa)
•	Maximum discharge pressure:	2,5 bar (250 kPa)



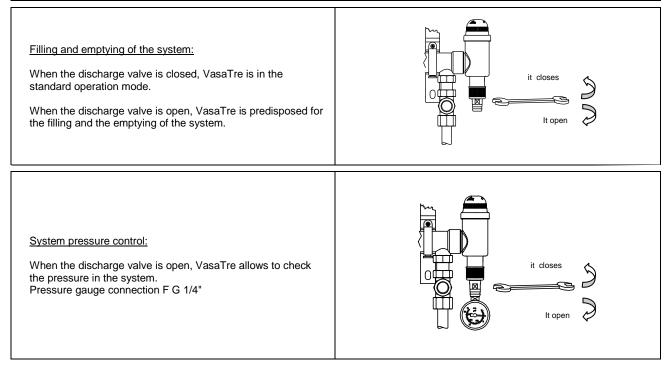




EXAMPLE APPLICATIONS



WAYS OF USING VASATRE



SPECIFICATION ITEMS

SERIES 37

Automatic air vent valve, degasser, with protection cap, model *Vasa*. Threaded connection M UNI-EN-ISO 228. Nickel plated brass body. PP float. AISI 302 stainless steel spring. Nitrile elastomer and ethylene-propylene elastomer seals. Usable fluid water - water+glycol 30%. Maximum fluid temperature 100°C. Maximum operating pressure 6 bar. Maximum discharge pressure 2,5 bar. Available sizes 3/8" ÷ 1".

SERIES 216

Automatic air vent valve, degasser, with protection cap, model *VasaTre*. Complete with integrated venting valve connection "Gardena", pressure gauge connection F G1/4". Threaded lateral connection M UNI-EN-ISO 228. Nickel plated brass body. PP float. AISI 302 stainless steel spring. Nitrile elastomer and ethylene-propylene elastomer seals. Usable fluid water - water+glycol 30%. Maximum fluid temperature 100°C. Maximum operating pressure 6 bar. Maximum discharge pressure 2,5 bar. Available sizes 3/4" ÷ 1"1/4.



RBM spa reserves the right to improve and change the described products and related technical data at any moment and without prior notice: always refer to the instructions attached with the supplied components; this sheet is an aid, should the instructions be extremely schematic. Our technical department is always at your disposal for any doubt, problem or clarification.

